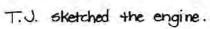



The inside of the cob.









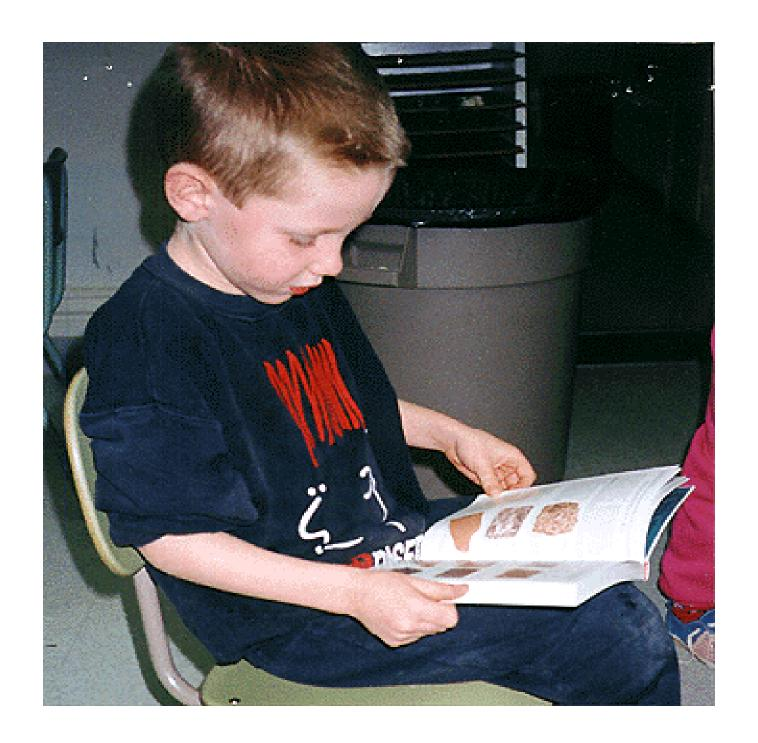


The children took pleasure in sharing their and explaining their model truck.









Phase 3 – Concluding the Project

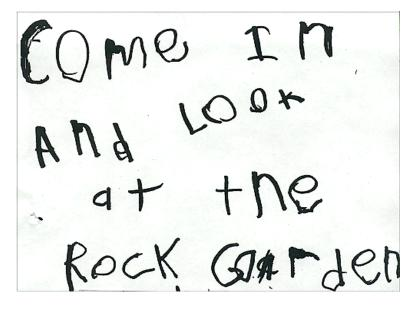
- Arrange a culminating event to celebrate the work
- Review and evaluate achievements in the project
- Help children select work samples
- Plan with the children to share their work
- Prepare documentation
- Invite guests
- Plan to keep some work in school and send some home

















PHASE 3

The Bone Museum



PHASE 3



The Bone Museum




PHASE 3

The Bone Museum

The students shared their knowledge with their parents. They answered all kinds of questions about bones. They also asked questions to the audience and they had a lot of fun when their parents were not able to answer.





















































Polyr-ber
VVoighs-blockg



